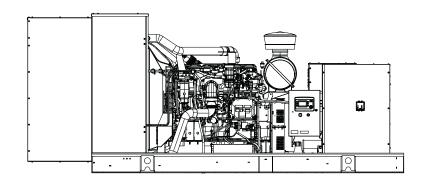
Standby Power Rating

500 kW, 625 kVA, 60 Hz

Prime Power Rating*

456 kW, 570 kVA, 60 Hz





*EPA Certified Prime ratings are not available in the US or its Territories

Image used for illustration purposes only

Codes and Standards

Not all codes and standards apply to all configurations. Contact factory for details.





UL2200, UL6200, UL1236, UL489, UL142



CSA C22.2





BS5514 and DIN 6271



SAE J1349



NFPA 37, 70, 99, 110



NEC700, 701, 702, 708



NEMA ICS10, MG1, 250, ICS6, AB1



ANSI C62.41

Powering Ahead

For over 60 years, Generac has provided innovative design and superior manufacturing.

Generac ensures superior quality by designing and manufacturing most of its generator components, including alternators, enclosures and base tanks, control systems and communications software.

Generac gensets utilize a wide variety of options, configurations and arrangements, allowing us to meet the standby power needs of practically every application.

Generac searched globally to ensure the most reliable engines power our generators. We choose only engines that have already been proven in heavy-duty industrial applications under adverse conditions.

Generac is committed to ensuring our customers' service support continues after their generator purchase.

INDUSTRIAL DIESEL GENERATOR SET

EPA Certified Stationary · EPA Tier 4 Final

GENERAC INDUSTRIAL

STANDARD FEATURES

ENGINE SYSTEM

- · Oil Drain Extension
- · Heavy Duty Air Cleaner
- Fan Guard
- · Factory Filled Oil and Coolant
- Radiator Duct Adapter (Open Set Only)

FUEL SYSTEM

- Padlockable External DEF Fill Cap
- Two Fuel Filters and a Fuel/Water Separator

COOLING SYSTEM

- · Factory-Installed Radiator
- 50/50 Ethylene Glycol Antifreeze
- Radiator Drain Extension

ELECTRICAL SYSTEM

- · Battery Charging Alternator
- Battery Cables
- Battery Tray
- Rubber-Booted Engine Electrical Connections
- Solenoid Activated Starter Motor

ALTERNATOR SYSTEM

- UL2200 GENprotect™
- 12 Leads (3-Phase, Non-600V)
- Class H Insulation Material
- 2/3 Pitch
- Skewed Stator
- · Amortisseur Winding
- · Permanent Magnet Excitation
- Sealed Bearings
- Full Load Capacity Alternator
- · Protective Thermal Switch
- Main Line Circuit Breaker

GENERATOR SET

- Separation of Circuits High/Low Voltage
- · Separation of Circuits Dual Breakers
- Standard Factory Testing
- 2 Year Limited Warranty (Standby Rated Units)
- 1 Year Limited Warranty (Prime Rated Units)

ENCLOSURE (If Selected)

- Rust-Proof Fasteners with Nylon Washers to Protect Finish
- High Performance Sound-Absorbing Material (Sound Attenuated Enclosures)
- Gasketed Doors
- Stamped Air-Intake Louvers
- Upward Facing Discharge Hoods (Radiator and Exhaust)
- Stainless Steel Lift Off Door Hinges
- Stainless Steel Lockable Handles
- RhinoCoat[™] Textured Polyester Powder Coat Paint

FUEL TANKS (If Selected)

- UL 142
- Double Wall
- Vents
- · Factory Pressure Tested (2 psi)
- Rupture Basin Alarm
- Fuel Level
- · Stainless Steel Hardware
- Fuel Line Hose
- Electronic Fuel Level

INDUSTRIAL DIESEL GENERATOR SET

EPA Certified Stationary · EPA Tier 4 Final

STANDARD FEATURES

CONTROL SYSTEM



DSE G8601 Controller

Key Features

- · Advanced PLC Functionality
- Multi-Purpose PIDs
- Virtual Inputs
- On-Screen Mimic (SLDs)
- Multiple Application Support
- Multi-Level Pin Protected Front Panel Editor
- Integral LCD Display Heater
- Enhanced High-Resolution 240 x 128 Pixel Display
- Single Generator Control
- Latest ECU/ECM Support
- Touch Screen Panel PC Support
- Zero Sequence Voltage Protection
- Integral Gasket (IP65 protection)

Standard Protections

- Low Coolant Level
- · High/Low Coolant Temperature
- Oil Temperature
- Over/Under Speed
- Over/Under Voltage
- Over/Under Frequency
- · Over/Under Current
- Over Load

- Battery Voltage
- Battery Charger Current
- Phase to Phase and Phase to Neutral Short Circuits (I²T Algorithm)
- Ground Fault

Control Panel

- Auto/Off/Manual
 - Indication Through Display Screen
- · Audible Alarm and Silence
- · Not in Auto Indication

Voltage Regulation

- Digital Control
- · Three-Phase Sensing
- Negative Power Limit
- · Loss of Sensing Protection
- Fault Protection (I²T Function)
- · High Voltage Limit
- · Low Voltage Limit
- Maximum Power Limit
- ±0.5% Voltage Regulation

Governor Functionality

- Speed Control through ECM Integration
- Soft Start Ramping (Multiple Steps)

Qualification Testing

- Life Test in Environmental Chamber
- Temperature Rating -22 °F to +122 °F (-30 °C to +50 °C)
- · Vibration Tested and Protected

Connections (Actual I/O May Vary Due to Configuration)

INDUSTRIAL

· 4 Analog Inputs

GENERAC

- 12 Digital Inputs
 - 9 Active Low Digital Outputs

Customer Ports

- Ethernet
- 2 RS-485
- 2 USB
- CANBus

Codes And Standards

- UL 6200
- CE
- NFPA 110 Capable

More Features

- · Built-in Governor
- Digital AVR Support
- Multiple Language Support
- Three-Phase Generator Sensing and Protection
- · Three-Phase Bus Sensing
- · Generator Current, Protection and Power Monitoring
- Configurable Timers
- Integrated SNMP
- Data Logging
- PC Configuration
- DSENet[®] (Expansion Support)
- Flexible I/O (Inputs/Outputs)
- · Automatic and Front Panel Breaker Control
- · Power-Save Mode

INDUSTRIAL DIESEL GENERATOR SET

EPA Certified Stationary · EPA Tier 4 Final

CONFIGURABLE OPTIONS

ENGINE SYSTEM

- Engine Coolant Heater with Isolation Ball Valves
- Oil Heater
- O Fuel Filter Heater
- O Crankcase Ventilation Heater

ELECTRICAL SYSTEM

- O 20A UL Listed Battery Charger
- O Battery Warmer

ALTERNATOR SYSTEM

Alternator Upsizing

CIRCUIT BREAKER OPTIONS

- Shunt Trip and Auxiliary Contacts
- O Electronic Trip Breakers

GENERATOR SET

- 12 Position Load Center
- O Extended Factory Testing (3-Phase Only)

ENCLOSURE

- Level 0 Sound Attenuated
- O Level 1 Sound Attenuated
- O Level 2 Sound Attenuated
- O Level 2 Sound Attenuated with Motorized Dampers
- O Steel Enclosure
- Aluminum Enclosure
- O IBC Seismic Certification/OSHPD Preapproval
- O Up to 200 MPH Wind Load Rating (Contact Factory for Availability)
- O AC/DC Enclosure Lighting Kit
- O Enclosure Heater (With Motorized Dampers Only)

CONTROL SYSTEM

- O NFPA 110 Compliant 21-Light Remote Annunciator
- O Remote Relay Assembly (8 or 16)
- O Remote E-Stop (Break Glass-Type, Surface Mount)
- Remote E-Stop (Red Mushroom-Type, Surface Mount)
- O Remote E-Stop (Red Mushroom-Type, Flush Mount)
- O 10A Engine Run Relay
- O Ground Fault Annunciator
- O Damper Alarm Contacts (Motorized Dampers Only)
- O 100 dB Alarm Horn
- O 120V GFCI and 240V Outlets

WARRANTY (Standby Gensets Only)

INDUSTRIAL

- 2 Year Extended Limited Warranty
- 5 Year Limited Warranty
- 5 Year Extended Limited Warranty
- O 7 Year Extended Limited Warranty
- 10 Year Extended Limited Warranty

FUEL TANKS (Size on Last Page)

- O Mechanical Fuel Level
- O External Fill and Vents Tank

ENGINEERED OPTIONS

ENGINE SYSTEM

O Fluid Containment Pan

CONTROL SYSTEM

O Battery Disconnect Switch

GENERATOR SET

O Special Testing

ENCLOSURE

O Door Open Alarm Switch

TANKS

- Overfill Protection Valve
- O UL2085 Tank
- O Stainless Steel Tank
- O Special Fuel Tanks
- O Vent Extensions
- O 5 Gallon Spill Containment Box
- O Dealer Supplied AHJ Requirements

INDUSTRIAL DIESEL GENERATOR SET

EPA Certified Stationary · EPA Tier 4 Final



APPLICATION AND ENGINEERING DATA

ENGINE SPECIFICATIONS

| \sim | | | | 1 |
|--------|----|----|----|---|
| 1-1 | ۵r | םו | ra | |
| | | | | |

| Make (Model) | Perkins (2806F-E18TAG1) | | |
|------------------------------------|--------------------------|--|--|
| EPA Emissions Compliance | Tier 4 Final | | |
| After-Treatment System | EGR, DOC, SCR, and DPF | | |
| Cylinder # | 6 | | |
| Туре | In-line | | |
| Displacement - in ³ (L) | 1,104 (18.1) | | |
| Bore - in (mm) | 5.7 (145) | | |
| Stroke - in (mm) | 7.2 (183) | | |
| Compression Ratio | 16.0:1 | | |
| Intake Air Method | Turbocharged/Aftercooled | | |
| Engine Governing | | | |

Engine Governing

| Governor | Electronic |
|-------------------------------------|------------|
| Frequency Regulation (Steady State) | ±0.75% |

Lubrication System

| Oil Pump Type | Gear | |
|-----------------------------|-------------------|--|
| Oil Filter Type | Spin-On Cartridge | |
| Crankcase Capacity - qt (L) | 78.2 (74.0) | |

Cooling System

| Cooling System Type | Water Cooled |
|------------------------|-----------------------|
| Water Pump Type | Engine Gear Driven |
| Fan Type | Pusher |
| Fan Speed | Variable Speed Clutch |
| Fan Diameter - in (mm) | 46 (1,168) |

Fuel System

| Fuel Type | Ultra Low Sulfur Diesel | | | |
|--------------------------|--|--|--|--|
| Fuel Specifications | ASTM D975 D2 | | | |
| Fuel Filtering (Microns) | Primary: 10 Final: 4 | | | |
| Fuel Pump Type | Engine Gear Driven Lift Pump | | | |
| Injector Type | Electronically Controlled Unit Injector (MEUI) | | | |

Engine Electrical System

| System Voltage | 24 VDC |
|-----------------|------------------------------|
| Battery Size | See Battery Index 0161970SBY |
| Battery Voltage | (2) - 12 VDC |
| Ground Polarity | Negative |

ALTERNATOR SPECIFICATIONS

| Standard Model | K0552124N27 |
|-------------------------------------|---------------|
| Poles | 4 |
| Field Type | Revolving |
| Insulation Class - Rotor | Н |
| Insulation Class - Stator | Н |
| Total Harmonic Distortion | <5% (3-Phase) |
| Telephone Interference Factor (TIF) | <50 |

| Standard Excitation | Permanent Magnet |
|------------------------------------|--------------------------|
| Bearings | Sealed Sealed Cartridge |
| Coupling | Direct via Flexible Disc |
| Prototype Short Circuit Test | Yes |
| Voltage Regulator Type | Digital |
| Number of Sensed Phases | All |
| Regulation Accuracy (Steady State) | ±0.25% |

INDUSTRIAL DIESEL GENERATOR SET

EPA Certified Stationary · EPA Tier 4 Final



OPERATING DATA

POWER RATINGS

| | Standby | |
|--------------------------------|---------|-------------|
| Three-Phase 120/208 VAC @0.8pf | 500 kW | Amps: 1,735 |
| Three-Phase 120/240 VAC @0.8pf | 500 kW | Amps: 1,504 |
| Three-Phase 277/480 VAC @0.8pf | 500 kW | Amps: 752 |

MOTOR STARTING CAPABILITIES (skVA)

skVA vs. Voltage Dip

| 277/480 VAC | 30% | 208/240 VAC | 30% |
|-------------|-----------------|---------------|-----------------|
| K0552124N27 | Contact Factory | G/D0500124N27 | Contact Factory |
| K0600124N27 | Contact Factory | G/D0528124N27 | Contact Factory |

FUEL CONSUMPTION RATES*

Diesel - gph (Lph)

| Fuel Pump Lift- ft (m) | Percent Load | Standby | Prime | | |
|--|--------------|--------------|--------------|--|--|
| 9.8 (3) | 25% | 10.7 (40.4) | - | | |
| | 50% | 17.8 (67.1) | - | | |
| Total Fuel Pump Flow (Combustion + Return) - gph (Lph) | 70% | 24.5 (92.8) | _ | | |
| 127 (480) | 75% | 26.4 (99.8) | _ | | |
| | 91.2% | - | 33.0 (124.9) | | |
| | 100% | 38.3 (145.0) | _ | | |
| | | | | | |

^{*} Fuel supply installation must accommodate fuel consumption rates at 100% load.

COOLING

| | | Standby |
|-------------------------------|---------------------------|---------------|
| Coolant Flow | gpm (Lpm) | 97.7 (370) |
| Coolant System Capacity | gal (L) | 16.7 (63.2) |
| Heat Rejection to Coolant | BTU/hr (kW) | 966,495 (283) |
| Inlet Air | cfm (m³/min) | 25,603 (725) |
| Maximum Radiator Backpressure | in H ₂ O (kPa) | 2.57 (0.64) |

COMBUSTION AIR REQUIREMENTS

Standby

Flow at Rated Power - cfm (m³/min) 1,338 (37.3)

EXHAUST

 ENGINE

 Standby

 Rated Engine Speed
 RPM
 1,800

 Horsepower at Rated kW**
 hp
 744

 Piston Speed
 ft/min (m/min)
 2,20 (616)

 BMEP
 psi (kPa)
 246 (2,041)

| | | Standby |
|---|--------------|-------------|
| Exhaust Flow (Rated Output) | cfm (m³/min) | 935 (26.5) |
| Max. Allowable Backpressure (Post Turbo) | inHg (kPa) | 168 (42) |
| Exhaust Temp (Rated Output - Post Silencer) | °F (°C) | 911 (2,041) |

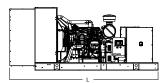
^{**} Refer to "Emissions Data Sheet" for maximum bHP for EPA and SCAQMD permitting purposes.

Deration – Operational characteristics consider maximum ambient conditions. Derate factors may apply under atypical site conditions.

Please contact a Generac Power Systems Industrial Dealer for additional details. All performance ratings in accordance with BS5514 and DIN6271 standards.

Standby - See Bulletin 10000018933 Prime - See Bulletin 10000018926

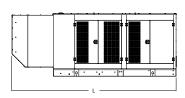
DIMENSIONS AND WEIGHTS*





OPEN SET

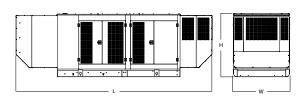
| Run Time Hours** | Usable Capacity Gal (L) | L x W x H - in (mm) | Weight - Ibs (kg) |
|---------------------|-------------------------------|--|-------------------|
| 28 | 703 (2.661) | 186.2 (4,730) x 71.0 (1,803) x 113.8 (2,890) | Contact Factory |





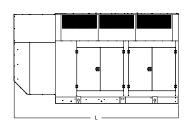
LEVEL 0 SOUND ATTENUATED ENCLOSURE

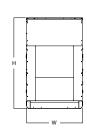
| Run Time Hours** | Usable Capacity | L x W x H - in (mm) | 0 | · lbs (kg) ure Only |
|---------------------|--------------------|--|---------------|------------------------|
| пошъ | Gal (L) | | Steel | Aluminum |
| 28 | 703 (2,661) | 207.4 (5,268) x 70.9 (1,800) x 115.9 (2,944) | 2,467 (1,119) | 1,380 (626) |



LEVEL 1 SOUND ATTENUATED ENCLOSURE

| Run Time Hours** | Usable Capacity | L x W x H - in (mm) | 0 | · lbs (kg) ure Only |
|---------------------|--------------------|--|---------------|------------------------|
| Hours"" | Gal (L) | | Steel | Aluminum |
| 28 | 703 (2.661) | 247.5 (6,287) x 70.9 (1,800) x 116.0 (2,946) | 3,472 (1,575) | 1,812 (622) |





LEVEL 2 SOUND ATTENUATED ENCLOSURE

| Run Time Hours** | Usable Capacity | L x W x H - in (mm) | Weight - Enclosi | lbs (kg) ure Only |
|---------------------|--------------------|--|---------------------|----------------------|
| TIUUIS | Gal (L) | | Steel | Aluminum |
| 28 | 703 (2,661) | 207.4 (5,268) x 70.9 (1,800) x 150.1 (3,813) | 3,809 (1,728) | 1,955 (887) |

- * All measurements and weights are approximate and for estimation purposes only.
- ** Runtime is calculated at 70% Emergency Standby Power (ESP).

| YOUR FACTORY RECOGNIZED GENERAC INDUSTRIAL DEALER | | | |
|---|--|--|--|
| | | | |
| | | | |
| | | | |
| | | | |

Specification characteristics may change without notice. Please contact a Generac Power Systems Industrial Dealer for detailed installation drawings.

7 of 7