GENERAC[®]

Protector[®] Series Standby Generators Liquid-Cooled Gaseous Engine

1 of 10

INCLUDES:

- Power Zone[®] 410 controller
- Isochronous Electronic Governor

Protector® Series

- Sound Attenuated Enclosure
- Closed Coolant Recovery System
- Smart Battery Charger
- UV/Ozone Resistant Hoses
- Voltage and Frequency Regulation Designed for Sensitive Electronics
- 5 Year Limited Warranty
- UL 2200 Listed

STANDBY POWER RATING

Model RG13090 (Aluminum - Bisque) - 130 kW 60 Hz Model RG15090 (Aluminum - Bisque) - 150 kW 60 Hz



* Product may vary slightly from above image.



Meets EPA Emission Regulations CA / MA Emission Compliant

FEATURES

- O INNOVATIVE DESIGN & PROTOTYPE TESTING are key components of GENERAC'S success in "IMPROVING POWER BY DESIGN." But it doesn't stop there. Total commitment to component testing, reliability testing, environmental testing, destruction and life testing, plus testing to applicable CSA, NEMA, EGSA, and other standards, allows you to choose GENERAC POWER SYSTEMS with the confidence that these systems will provide superior performance.
- O TEST CRITERIA:
 - PROTOTYPE TESTED
 SYSTEM TORSIONAL TESTED
- NEMA MG1-22
 EVALUATION
 MOTOR STARTING ABILITY
- O TRUE POWER™ ELECTRICAL TECHNOLOGY: Superior harmonics and sine wave form produce less than 5% Total Harmonic Distortion for utility quality power. This allows confident operation of sensitive electronic equipment and micro-chip based appliances, such as variable speed HVAC systems.

- NFPA 110 CAPABILITY: Generator comes able to support NFPA 110 controller and battery charger requirements.. Requires the addition of an optional NFPA 110 accessory kit.
- SOLID-STATE, FREQUENCY COMPENSATED VOLTAGE REGULATION: This state-of-the-art power maximizing regulation system is standard on all Generac models. It provides optimized FAST RESPONSE to changing load conditions and MAXIMUM MOTOR STARTING CAPABILITY by electronically torque-matching the surge loads to the engine.
- SINGLE SOURCE SERVICE RESPONSE from Generac's extensive dealer network provides parts and service know-how for the entire unit, from the engine to the smallest electronic component.
- GENERAC TRANSFER SWITCHES: Long life and reliability are synonymous with GENERAC POWER SYSTEMS. One reason for this confidence is the GENERAC product line is offered with its own transfer systems and controls for total system compatibility.

GENERAC

application & engineering data

GENERATOR SPECIFICATIONS

	130 / 150 kW		
Туре	Synchronous		
Rotor Insulation Class	Н		
Stator Insulation Class	Н		
Telephone Interference Factor (TIF)	<50		
Alternator Output Leads 1-Phase	4 wire		
Alternator Output Leads 3-Phase	12 wire		
Bearings	Sealed Ball		
Coupling	Flexible Disc		
Excitation System	Synchronous Brushless		
Total Harmonic Distortion	<5%		

VOLTAGE REGULATION

Туре	Full Digital		
Sensing	All		
Regulation	Designed for Sensitive Electronics		

GOVERNOR SPECIFICATIONS

Туре	Electronic	
Frequency Regulation	Isochronous	
Steady State Regulation	Designed for Sensitive Electronics	

ELECTRICAL SYSTEM

Battery Charger Alternator	40 Amp
Static Battery Charger	5 Amp
Recommended Battery (battery included)	Group 31, 925 CCA
System Voltage	12 Volts

GENERATOR FEATURES

Revolving field heavy duty generator			
Directly connected to the engine			
Operating temperature rise 135° C above 25° C ambient			
Class H insulation is NEMA rated			
All models fully prototyped tested			

ENCLOSURE FEATURES

	130 / 150 kW		
Aluminum weather protective enclosure	Ensures protection against mother nature. Electrostatically applied textured epoxy paint for added durability.		
Enclosed critical grade muffler	Quiet, critical grade muffler is mounted inside the unit to prevent injuries.		
Small, compact, attractive	Makes for an easy, eye appealing installation.		
SAE	Sound attenuated enclosure ensures quiet operation.		

(All ratings in accordance with BS5514, ISO3046, ISO8528, SAE J1349 and DIN6271)

ENGINE SPECIFICATIONS

Make	Generac		
Туре	V		
Cylinders	8		
Displacement - L (in ³)	8.9 (540)		
Bore - mm (in)	114 (4.5)		
Stroke - mm (in)	108 (4.3)		
Compression Ratio (Turbo Charged)	9.1:1		
Intake Air System	Turbocharged and Aftercooled		
Lifter Type	Hydraulic Roller		

ENGINE LUBRICATION SYSTEM

Oil Pump Type	Gear	
Oil Filter Type	Full Flow Spin-On Cartridge	
Crankcase Capacity - L (qt)	9.9 (10.5)	

ENGINE COOLING SYSTEM

Туре	Pressurized Closed	
Water Pump	Belt-Driven	
Fan Speed - RPM	2,330	
Fan Diameter - mm (in)	559 (22)	
Fan Mode	Pusher	

FUEL SYSTEM

Fuel Type	NG or LP (model specific)	
Carburetor	Down Draft	
Secondary Fuel Regulator	Standard	
Fuel Shut Off Solenoid	Standard	
LP Fuel Pressure - kPa (in. WC)	1.74-2.74 (7-11)	
NG Fuel Pressure - kPa (in. WC)	1.74-2.74 (7-11)	

2 of 10



GENERATOR OUTPUT POWER/AMPERAGE - 60 HZ

		Standby Power using NG (kW)	Standby Amperage using NG (A)	Standby Power using LP (kW)	Standby Amperage using LP (A)	CB Size (Both)
	120/240 V, 1Ø, 1.0 pf	130	542	130	542	600
DC12000	208/120 V, 3Ø, 0.8 pf	130	451	130	451	500
RG13090	240/120 V, 3Ø, 0.8 pf	130	391	130	391	400
	480/277 V, 3Ø, 0.8 pf	130	195	130	195	225
	120/240 V, 1Ø, 1.0 pf	144	600	134	558	700
DC15000	208/120 V, 3Ø, 0.8 pf	150	520	140	486	600
RG15090	240/120 V, 3Ø, 0.8 pf	150	451	140	421	500
	480/277 V, 3Ø, 0.8 pf	150	226	140	210	250

SURGE CAPACITY IN AMPS

Surge Amperage at 30% Voltage Dip (A)

		5 1 5 3 5 1 ()
RG13090	120/240 V, 1Ø	854
	208/120 V, 3Ø	816
	240/120 V, 3Ø	707
	480/277 V, 3Ø	351
RG15090	120/240 V, 1Ø	617
	208/120 V, 3Ø	619
	240/120 V, 3Ø	536
	480/277 V, 3Ø	351

ENGINE FUEL CONSUMPTION

		Natural Gas - m ³ /h (CFH)	Liquid Propane L/h (US gph)
D040000	25% of rated load	14.4 (509)	17.9 (4.7)
	50% of rated load	24.3 (858)	28.9 (7.6)
RG13090	75% of rated load	34.1 (1,204)	40.0 (10.6)
	100% of rated load	44.0 (1,554)	51.1 (13.5)
RG15090	25% of rated load	15.9 (562)	19.4 (5.1)
	50% of rated load	27.3 (964)	31.8 (8.4)
	75% of rated load	38.3 (1,353)	44.9 (11.9)
	100% of rated load	50.1 (1,769)	58.1 (15.3)

NOTE:: Fuel pipe must be sized for full load.

Natural Gas - 37.26 MJ/m³ (1,000 BTU/ft³)

Liquid Propane - 25.5 MJ/L (91,420 BTU/US gal); 0.27 m3/L (36 ft3/US gal); 0.507 kg/L (4.24 lb/US gal)

Refer to "Emissions Data Sheets" for maximum fuel flow for EPA and SCAQMD permitting purposes.

STANDBY RATING: Standby ratings apply to installations served by a reliable utility source. The standby rating is applicable to varying loads for the duration of a power outage. There is no overload capability for this rating. Ratings are in accordance with ISO-3046-1. Design and specifications are subject to change without notice.

3 of 10

4 of 10



operating data

EN	CI	CO	n	ING
	uii	υU	UL	ING

Altitude Deration (130kW)

Altitude Deration (150 kW)

	130 kW	150 kW
Intake Airflow - m ³ /min (CFM)	153 (5,415)	158 (5,598)
System Coolant Capacity - L (US gal)	24 (6.3)	24 (6.3)
Heat Rejection to Coolant - kW (BTU/min)	71.3 kW (243,000 BTU/hr)	71.3 kW (243,000 BTU/hr)
Maximum Ambient Air Temperature - °C (°F)	50 (122)	50 (122)
OMBUSTION REQUIREMENTS		
Airflow at Rated Power - m ³ /min (CFM)	10.5 (371)	9.7 (343)
SOUND EMISSIONS		
Sound Output at Normal Load - dB(A) at 7 m (23 ft.)	75	80
EXHAUST Exhaust Airflow at Rated Output - m ³ /min (CFM)	34.0 (1,200)	34.1 (1,204)
Exhaust Temperature at Rated Output - °C (°F)	696 (1,285)	782 (1,440)
INGINE PARAMETERS		
Rated Synchronous Engine Speed - RPM	1,800	1,800
OWER ADJUSTMENT FOR AMBIENT CONDITION	IS	
Temperature Deration RG13090 using NG & LP	25°C (77°F) before derate	3% for every 5°C above 25°C (1.7% for every 5°F above 77°F)
Temperature Deration RG15090 using NG	25°C (77°F) before derate	7.2% for every 5°C above 25°C (4% for every 10°F above 77°F)
Temperature Deration RG15090 using LP	25°C (77°F) before derate	9.9% for every 5°C above 25°C (5.5% for every 10°F above 77°F)
Temperature Deration RG15090 using LP	25°C (77°F) before derate	

1% for every 100 m above 183 m (3% for every 1,000 ft. above 600 ft.)

0.7% for every 100 m above 183 m (2.1% for every 1,000 ft. above 600 ft.)

GENERAC

operating data

CONTROLLER FEATURES

Standard Features

128 x 64 Graphical Display with Heater	Multi-Lingual	Full System Status	
Three Phase Sensing Digital Voltage Regulator	Full Range Standby Operation	Remote Communication	
Programmable Auto Crank	Emergency Stop	On / Off Manual Switch	
Not in Auto Flashing Light	Selectable Low Speed Exercise	NFPA 110 Capable**	
5 A Integrated Battery Charger***			

Full System Status: •Three Phase AC Volts •Three Phase Amps •kW •Power Factor •Oil Pressure •Water Temperature •Oil Temperature* •Oil Level* •Fuel Pressure and Level •Engine Speed •Battery Voltage •Alternator Frequency •Time •Date •Line Power and Gen Power •Run Hours •Service Reminders •Fault History (Alarm Log)

Standard Protections

Lo	w Oil Pressure	Low Coolant Level	High / Low Coolant Temperature	
0	il Temperature	Over / Under Speed	Over / Under Voltage	
Over ,	/ Under Frequency	Over / Under Current	Over Load	
В	attery Voltage	Battery Charger Current	Phase to Phase and Phase to Neutral Short Circuits	
	Ground Fault		(I ² T Algorithm)	
	Display			
Easy	/ Menu Structure	Multi-Lingual	On Screen Editable Paraeters	

Key Function Monitoring: •Three Phase Voltage, Amperage, kW, kVa, and kVAr •Selectable Average or Line to Neutral Voltage Measurements •Frequency •RPM •Engine Coolant Temperature •Engine Oil Temperature •Battery Voltage •Warning and Alarm Indication •Diagnostics •Maintenance Events / Information •Hourmeter

Control Panel

Audible Alarm and Silence †	Auxiliary Shutdown Rocker Sv	vitch Not in Auto Indication
AUTO / OFF / MANUAL: • Operation	Through Onboard Buttons or Optional Key	Switch • Indication Through Display Screen and LEDs
* Optional; When Avail	able.	** See NFPA 110 in Accessory Section.
*** Operation Disabled when Optional 10A	Battery Charger is Installed	† When Selected; See Modular NFPA 110 Components Section.

5 of 10



available accessories

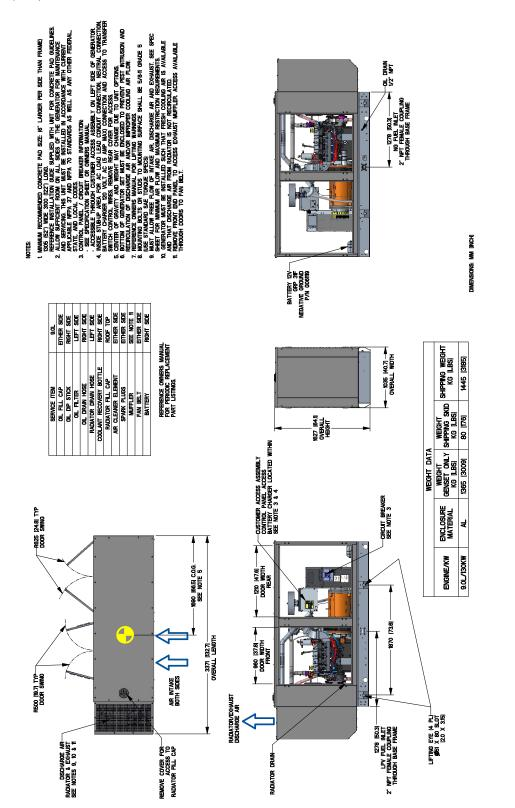
Model#	Product	Description
G009883-0	Standard Cold Weather Kit	If the temperature regularly falls below 32 °F (0 °C), install a cold weather kit to maintain optimal battery temperature. Kit consists of battery warmer with thermostat built into the wrap.
G009884-0	Extreme Cold Weather Kit	Recommended where the temperature regularly falls below 32 °F (0 °C) for extended periods of time. For liquid cooled units only.
G005651-0	Base Plug Kit	Add base plugs to the base of the generator to keep out debris.
G005703-0 - Bisque	Paint Kit	If the generator enclosure is scratched or damaged, it is important to touch-up the paint to protect from future corrosion. The paint kit includes the necessary paint to properly maintain or touch-up a generator enclosure.
G009882-0	Scheduled Maintenance Kit	The Liquid-Cooled Scheduled Maintenance Kits offer all the hardware necessary to perform complete maintenance on Generac liquid-cooled generators.
G006510-0	E-Stop	E-stop allows for immediate fuel shutoff and generator shutdown in the event of an emergency.
G007005-0	Wi-Fi LP Fuel Level Monitor	The Wi-Fi enabled LP fuel level monitor provides constant monitoring of the connected LP fuel tank. Monitoring the LP tank's fuel level is an important step in making sure your generator is ready to run during an unexpected power failure. Status alerts are available through a free application to notify when your LP tank is in need of a refill.
G007000-0 (50 amp) G007006-0 (100 amp)	Smart Management Module	Smart Management Modules (SMM) are used to optimize the performance of a standby generator. They manage large electrical loads upon startup and shed them to aid in recovery when overloaded. In many cases, using SMM's can reduce the overall size and cost of the system.
G009885-0	400 A CB Kit	400 A Circuit Breaker Kit designed for three phase products built with a factory installed circuit breaker greater than 400 A.
A0000018981	Ultrasonic Cleaner Solution	An ultra-concentrated anti-corrosive cleaning solution engineered to reach the smallest cavities to clean the toughest contaminants. This water based formula is non-toxic, biodegradable, safe for both metal and plastic surfaces, and is superior in rinsability.
A0000019001	All Surface Protectant	All surface protectant for vinyl, rubber, plastics creates a barrier that seals & protects surfaces from water, UV rays while renewing the look of the surface.
G007411-0	Phase Sense Kit, 120-240 V, PZ410	3-Phase Voltage Sensing Kit for RTS Transfer Switches used with PowerZone [®] 410 Controller ('G' 208/120 V and J' 240/120 V RTS 3- Phase Switches)
G007412-0	Phase Sense Kit, 480 V, PZ410	3-Phase Voltage Sensing Kit for RTS Transfer Switches used with PowerZone $^{\textcircled{R}}$ 410 Controller ('K' 480/277 V RTS 3-Phase Switches)
A0003134325	NFPA 110 Controller-Charger Kit	Includes features for NFPA 110 controller and charger compliance including emergency-stop, key switch, alarm horn, battery charger, and remote annunciator.



installation layout

130 KW

Drawing #A0001618959 (1 of 2)





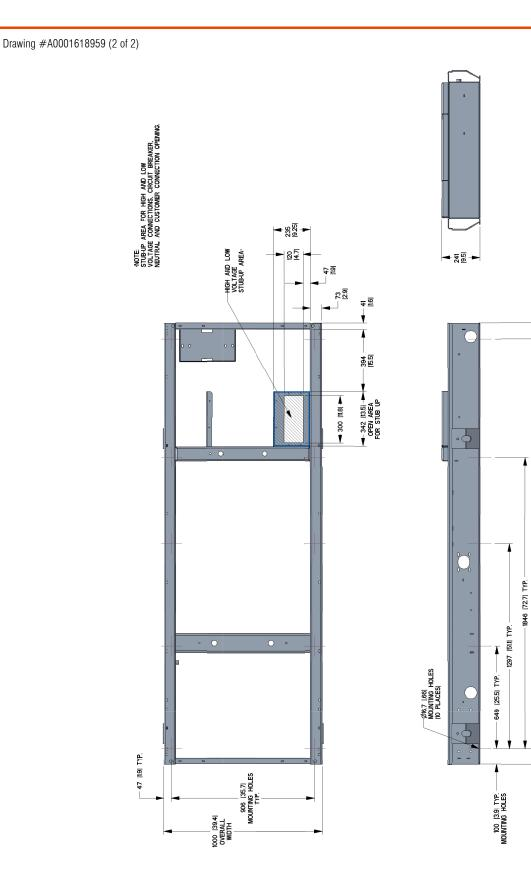
8 of 10

GENERAC

installation layout

2795 [10.0] OVERALL LENGTH

Ť

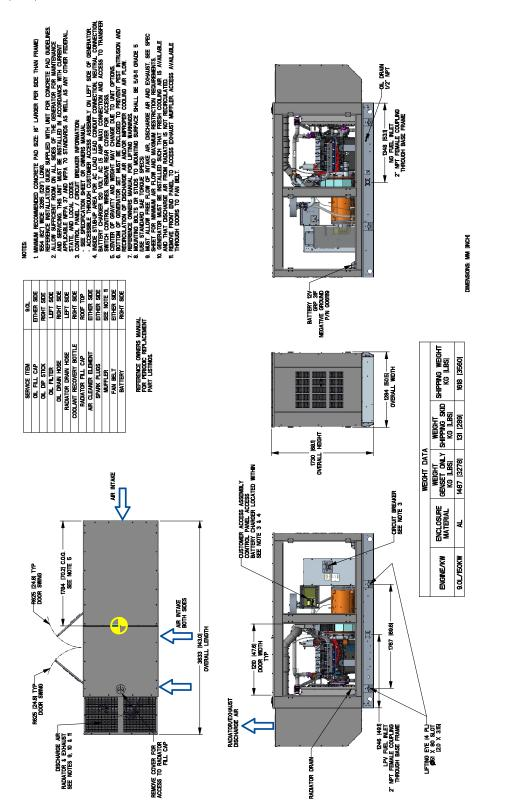




installation layout

150 KW

Drawing #A0001618957 (1 of 2)



GENERAC

installation layout

